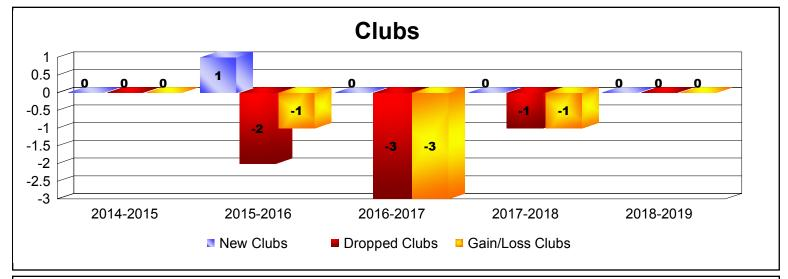
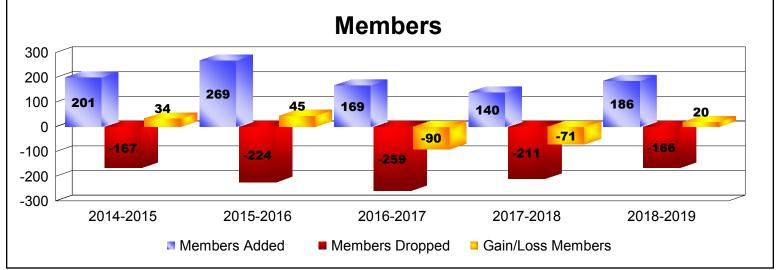
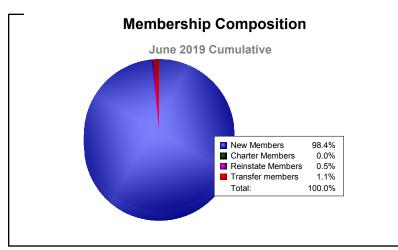
District 335 D

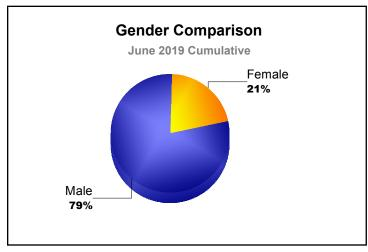
As of June 2019 Cumulative

Year	New Clubs	Dropped Clubs	Gain/ Loss Clubs	New Members	Charter Members	Reinstate Members	Transfer Members	Total Member Added	Total Members Dropped	Gain/ Loss Members
2014-2015	0	0	0	199	0	2	0	201	-167	34
2015-2016	1	-2	-1	248	20	0	1	269	-224	45
2016-2017	0	-3	-3	143	0	4	22	169	-259	-90
2017-2018	0	-1	-1	139	0	0	1	140	-211	-71
2018-2019	0	0	0	183	0	1	2	186	-166	20
Average	0	-1	-1	182	4	1	5	193	-205	-12









MBR0065 Page 1 of 1 10/3/2019 3:09:10PM